

INTERSYSTEMS LEARNING SERVICES

#### InterSystems Change Control





#### COPYRIGHT NOTICE

© 2020 InterSystems Corporation, Cambridge, MA. All rights reserved. InterSystems is a registered trademark of InterSystems Corporation.



InterSystems, InterSystems Caché, InterSystems Ensemble, InterSystems HealthShare, HealthShare, InterSystems TrakCare, TrakCare, InterSystems DeepSee, and DeepSee are registered trademarks of InterSystems Corporation.

InterSystems IRIS data platform, InterSystems IRIS for Health, InterSystems IRIS, InterSystems iKnow, Zen, and Caché Server Pages are trademarks of InterSystems Corporation.

All other brand or product names used herein are trademarks or registered trademarks of their respective companies or organizations.

This document contains trade secret and confidential information which is the property of InterSystems Corporation, One Congress Street, Boston, MA 02114, or its affiliates, and is furnished for the sole purpose of the operation and maintenance of the products of InterSystems Corporation. No part of this publication is to be used for any other purpose, and this publication is not to be reproduced, copied, disclosed, transmitted, stored in a retrieval system or translated into any human or computer language, in any form, by any means, in whole or in part, without the express prior written consent of InterSystems Corporation.

The copying, use and disposition of this document and the software programs described herein is prohibited except to the limited extent set forth in the standard software license agreement(s) of InterSystems Corporation covering such programs and related documentation. InterSystems Corporation makes no representations and warranties concerning such software programs other than those set forth in such standard software license agreement(s). In addition, the liability of InterSystems Corporation for any losses or damages relating to or arising out of the use of such software programs is limited in the manner set forth in such standard software license agreement(s).

THE FOREGOING IS A GENERAL SUMMARY OF THE RESTRICTIONS AND LIMITATIONS IMPOSED BY INTERSYSTEMS CORPORATION ON THE USE OF, AND LIABILITY ARISING FROM, ITS COMPUTER SOFTWARE. FOR COMPLETE INFORMATION REFERENCE SHOULD BE MADE TO THE STANDARD SOFTWARE LICENSE AGREEMENT(S) OF INTERSYSTEMS CORPORATION, COPIES OF WHICH WILL BE MADE AVAILABLE UPON REQUEST.

InterSystems Corporation disclaims responsibility for errors which may appear in this document, and it reserves the right, in its sole discretion and without notice, to make substitutions and modifications in the products and practices described in this document.

For Support questions about any InterSystems products, contact:

InterSystems WorldWide Response Center

Telephone: +1-617-621-0700 Tel: +44 (0) 844 854 2917 Email: support@InterSystems.com

# ICC 350: CCR Tier 0 – Standard Changes



#### Objectives

- Explain what standard changes are and how they differ from normal changes under ITIL.
- Demonstrate how to configure a standard change in CCR.
- Explain the properties of standard changes in CCR.



## Part 1: Standard Changes



#### Standard Changes

- Under ITIL, a standard change is one that is:
  - Well-known, documented and proven.
  - Generally simple and recurrent.
  - Low risk.
  - Previously authorized.



#### Standard Changes (cont.)

- Normal change control process unnecessary overhead for standard changes.
  - Causes organizations to not control standard changes.
- Use different control process for standard changes to ensure:
  - Documented / proven implementation, testing, and backout plans.
  - Documentation every time standard change performed.
    - Assists troubleshooting during crises.
  - Minimal change control overhead.



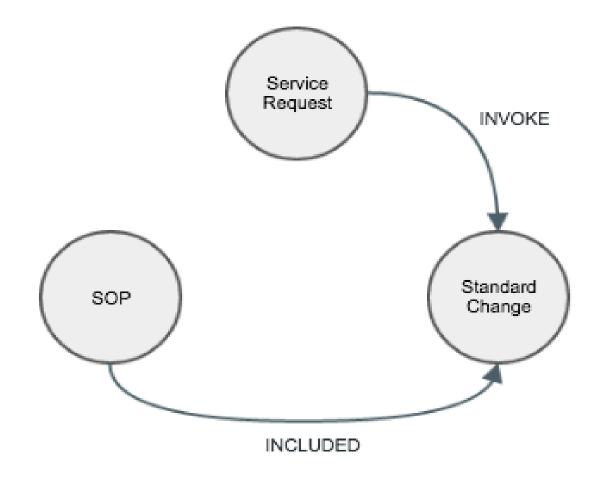
#### Management of Standard Changes

- Standard changes are often associated with service requests.
- There is typically a catalog of standard changes.
- Standard changes have to respect specific criteria.
- Standard changes have to be approved and regularly reviewed.
  - Particularly data fixes.
- Standard changes may be demoted to normal changes.
- Use of standard changes should be recorded.



#### Relationship between SR, SC and SOP

- 1. User issue a Service Request (SR).
- 2. Standard change is invoked (if present).
- 3. Standard Operating Procedure (SOP) is followed to implement the standard change.





#### Standard Change Approval

- Customers and InterSystems employees can approve standard changes.
  - This can vary based on the owner of the configuration item.
  - Approval must have expiration date.
- Example: for hosted sites InterSystems would create and approve most standard changes:
  - Restart specific services.
  - Purge log files.
  - Collect performance statistic information.



## Quiz: Identifying Standard Changes

#### Question:

Which of the following can be considered a standard change? Select all that apply.

- A. Purge log files.
- B. Development change.
- C. Synchronize mirror members.
- D. New data fix.
- E. Change to Site TrakCare Components.
- F. Stop and Start HealthShare Production.



### Quiz: Identifying Standard Changes (cont.)

#### **Answer:**

- A. Purge log files.
- C. Synchronize mirror members.
- F. Stop and Start HealthShare Production.

low-risk, regularly occurring, well understood, repeatable



## Part 2: Standard Changes within CCR



### Standard Changes within CCR

- CCR supports documenting standard changes.
- Can promote a CCR to be a standard change.
  - Documentation within that CCR then used as SOP for implementing change again.
  - CCR becomes read-only.
- To become a standard change, a CCR must be:
  - Tier 0.
  - Closed.



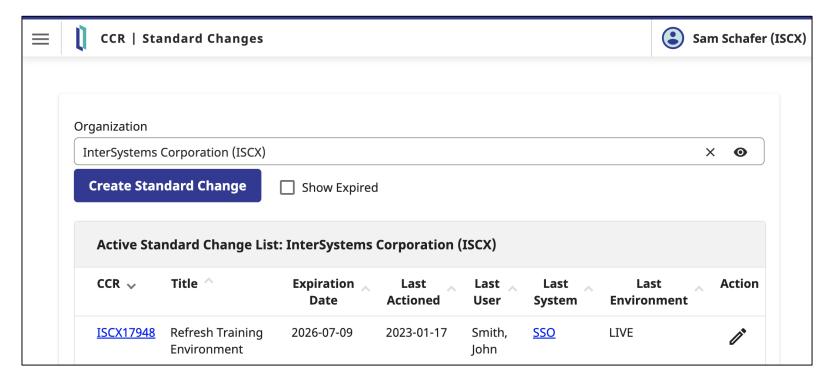
#### Standard Changes within CCR (cont.)

- Can action and view history of standard changes.
- Actioning standard change:
  - Does not require new CCR
    - It has already been completely specified.
  - Does not require additional approval
    - It has already been pre-authorized.



#### Access List of Standard Changes

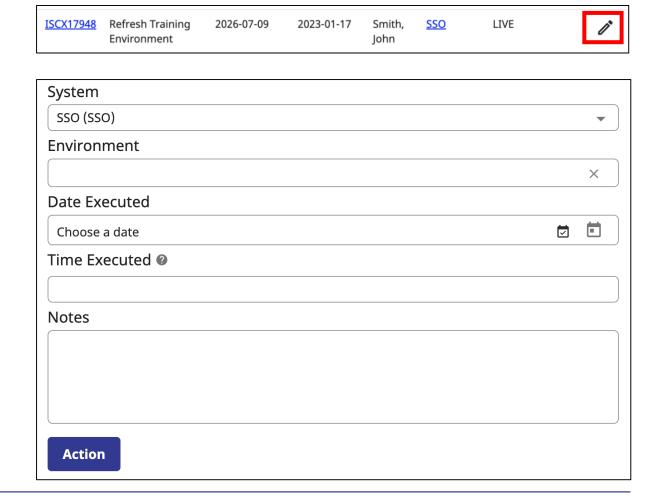
- Menu > Standard Changes.
- Click CCR ID to view full CCR.





#### **Action Standard Change**

- 1. Menu > Standard Changes.
- 2. Click pencil icon.
- 3. Specify Environment, Date, Time, and Notes (if applicable).
- 4. Click Action button.





#### How To: Create New Standard Change

- 1. Menu > Standard Changes.
- 2. Click Create Standard Change button.
- 3. Complete form.
- 4. Click Create Change button.

#### Create Standard Change for InterSystems Corporation (ISCX)

Note: a Standard Change can be created from a CCR which records a recurrent change, is Closed, and is low risk. Do not promote a CCR to a Standard Change unless these criteria are met.

CR Number		
Authorized By		
		×
xpiration Date		
Choose a date		
Notes (Optional)		
Create Change		



#### CCRs that are Standard Changes

- New Standard Changes Details above Perforce Details.
- Click eye to edit Expiration Date, Authorized By, or Notes.
- Rest of CCR read-only.





#### Standard Change Expiration Date

- Expired standard changes:
  - Cannot be actioned.
  - Not shown in list of standard changes by default.
- System alert displayed 1 week before expiration date.
- Edit Standard Change Details section to change expiration date.
  - Set date in future to re-authorize.
    - Usually review and re-authorize every 6-12 months.
  - Set yesterday to immediately revoke authorization.



## Quiz: CCR Standard Changes

#### Question:

Which of the following is true about CCR standard changes? Select all that apply.

- A. Standard changes are pre-authorized to be executed in a System.
- B. Any closed Tier 0 CCR can be promoted to be a standard change.
- C. The contents of a CCR become read-only when the CCR becomes a standard change.



## Quiz: CCR Standard Changes

Answer:

All of the above.



### Summary

• What are the key points for this module?



